# evasolo



Read before use

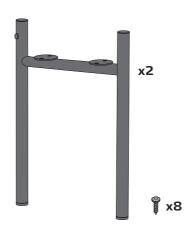
**Simply Grow Planters** 


### **Parts**

2 x legs 8 x screws 1 x metal tray 1 x plastic tray

1 x capillary mat

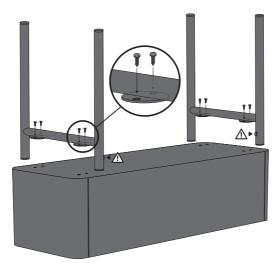
1 x planter box



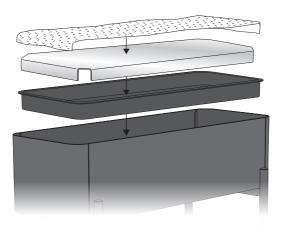


#### **Assembly**

 Flip the planter upside down and place the legs in position. Add the 8 screws and tighten.
OBS: Please note that the rubber plugs on top of the legs must face towards each other.



2. Wrap the capillary mat around the metal tray with the top being covered and the sides hanging down. Place the metal tray with capillary mat in the plastic tray and place into the planter box.



#### Watering

Add water on top of capillary mat. The built-in self-watering system minimises the need for plant maintenance and ensures stable, balanced plant growth while eliminating the risk of over-watering. The plastic tray can hold up to 8 liters of water.

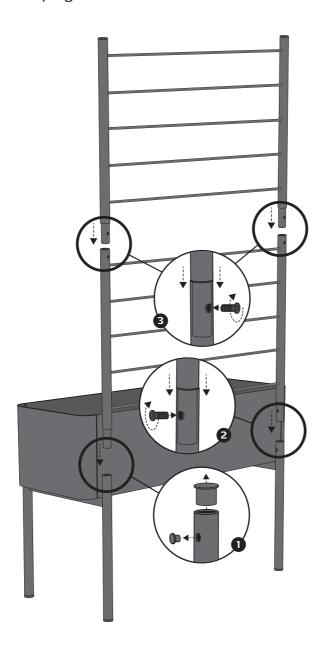


#### Cleaning and maintenance

Easy-clean with a damp cloth. Avoid using sharp or hard objects on the product, as it will scratch or damage the surface.

Trellis

Trellis is *sold separately* and can be added later. Remove plugs and insert trellis.



## Tips & tricks

Use this QR code for additional tips and tricks for use of your Eva Solo Simply Grow Planter.





#### Warranty

Eva Solo A/S guarantees that its products are free from manufacturing defects. This warranty covers materials and manufacturing defects but does not apply to issues caused by improper use or expected wear and tear.

#### **Complaints**

Complaints can be made in accordance with applicable laws. However, the right to file a complaint does not apply in cases where damage is due to misuse, improper handling, normal wear, inadequate maintenance, incorrect repairs, or unauthorized modifications.

Please keep your receipt or invoice, as it will be required when submitting a complaint. For assistance, contact the retailer where the product was purchased. Errors and omissions excepted.

#### Eva Solo A/S

Måløv Teknikerby 18-20 DK-2760 Måløv Denmark

Tel.: +45 36 73 20 60

www.evasolo.com



